CLOSED CIRCUIT COOLER MODEL# ESW4 12-25J18-SF NTS

EVAPCO, INC. EVAPCO



WX412182410F-DRA-ST SERIAL#

8/24/2025

NOTES:

1. (M)- FAN MOTOR LOCATION

2. HÉAVIEST SECTION IS COIL SECTION

3. MPT DENOTES MALE PIPE THREAD FPT DENOTES FEMALE PIPE THREAD BFW DENOTES BEVELED FOR WELDING **GVD DENOTES GROOVED** FLG DENOTES FLANGE

4. +UNIT WEIGHT DOES NOT INCLUDE ACCESSORIES (SEE ACCESSORY DRAWINGS)

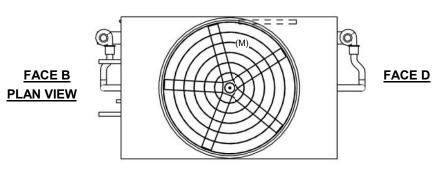
5. 3/4" [19MM] DIA. MOUNTING HOLES. REFER TO RECOMMENDED STEEL SUPPORT DRAWING

6. MAKE-UP WATER PRESSURE 20 psi MIN [137 kPa], 50 psi MAX [344 kPa] 7. DIMENSIONS LISTED AS FOLLOWS:

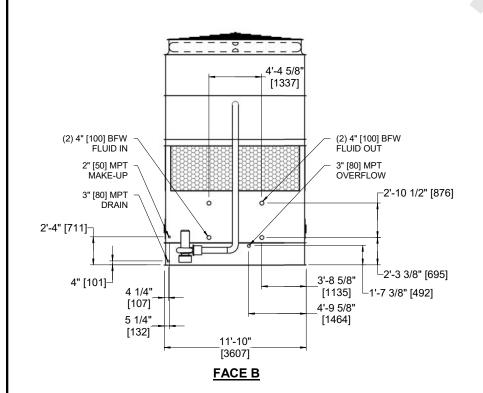
**ENGLISH FT-IN** [METRIC] [mm]

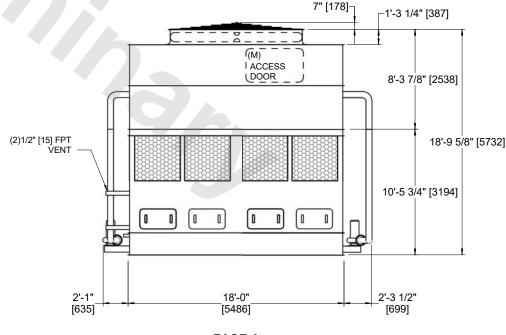
8. \* - APPROXIMATE DIMENSIONS DO NOT USE FOR PRE-FABRICATION OF CONNECTING PIPING





**FACE A** 





**FACE A** 

SHIPPING 31500 lbs+ [14290] kg+ WEIGHT

OPERATING WEIGHT

46860 lbs+ [21260] kg+

HEAVIEST SECTION WEIGHT

24900 lbs+ [11295] kg+

NO. OF SHIPPING SECTIONS

DRAWN BY:

**AWT**