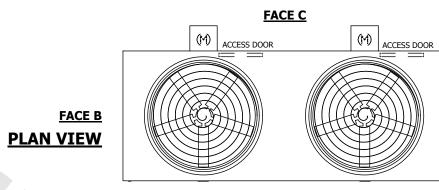
UNIT COOLING TOWER		WER
MODEL #	AT 29-3K21	SCALE NTS

EVAPCO, INC. Evapco

DWG. # REV. T3092136-DRE-ST DATE 8/28/2025 SERIAL #

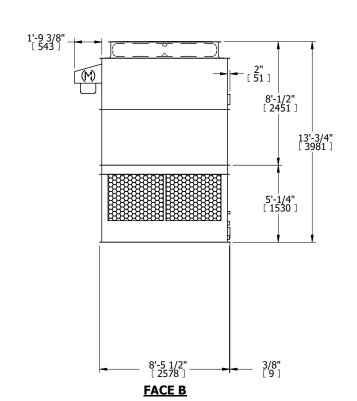
## NOTES:

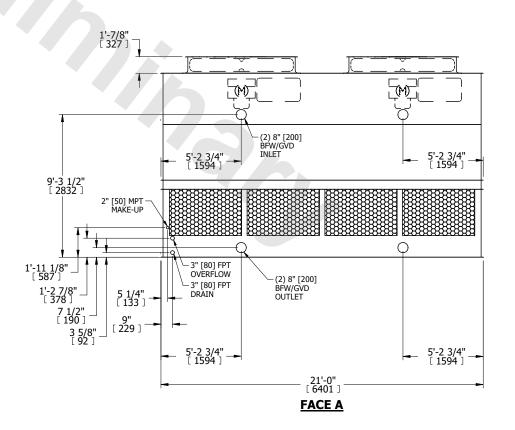
- 1. (M)- FAN MOTOR LOCATION
- 2. HÉAVIEST SECTION IS UPPER SECTION
- 3. MPT DENOTES MALE PIPE THREAD FPT DENOTES FEMALE PIPE THREAD BFW DENOTES BEVELED FOR WELDING **GVD DENOTES GROOVED** FLG DENOTES FLANGE
- 4. +UNIT WEIGHT DOES NOT INCLUDE ACCESSORIES (SEE ACCESSORY DRAWINGS)
- 5. MAKE-UP WATER PRESSURE
- 20 psi MIN [137 kPa], 50 psi MAX [344 kPa] 6. 3/4" [19MM] DIA. MOUNTING HOLES. REFER TO RECOMENDED STEEL SUPPORT DRAWING.
- 7. DIMENSIONS LISTED AS FOLLOWS: **ENGLISH FT-IN** [METRIC] [mm]



**FACE D** 

**FACE A** 





DRAWN BY: JLG SHIPPING NO. OF SHIPPING SECTIONS OPERATING HEAVIEST SECTION 10310 lbs+ [4680] kg+ 17250 lbs+ [7825] kg+ 7120 lbs+ [3230] kg+ WEIGHT WEIGHT WEIGHT