UNIT	COOLING TOWER	
MODEL #	AT 112-4M14	SCALE NTS

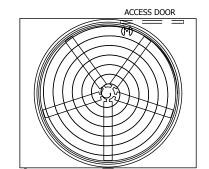
EVAPCO, INC. EVAPCO

DWG. # T3121448-DRE-ST REV. SERIAL # DATE 8/17/2025

## NOTES:

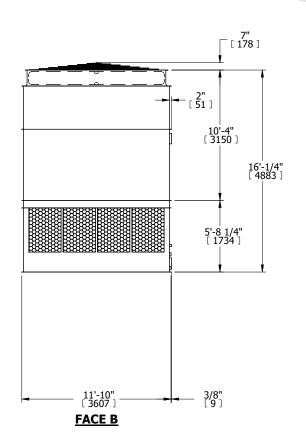
- 1. (M)- FAN MOTOR LOCATION
- 2. HÉAVIEST SECTION IS UPPER SECTION
- 3. MPT DENOTES MALE PIPE THREAD
  FPT DENOTES FEMALE PIPE THREAD
  BFW DENOTES BEVELED FOR WELDING
  GVD DENOTES GROOVED
  FLG DENOTES FLANGE
- 4. +UNIT WEIGHT DOES NOT INCLUDE ACCESSORIES (SEE ACCESSORY DRAWINGS)
- 5. MAKE-UP WATER PRESSURE 20 psi MIN [137 kPa], 50 psi MAX [344 kPa]
- 6. 3/4" [19MM] DIA. MOUNTING HOLES. REFER TO RECOMMENDED STEEL SUPPORT DRAWING
- 7. DIMENSIONS LISTED AS FOLLOWS: ENGLISH FT-IN [METRIC] [mm]

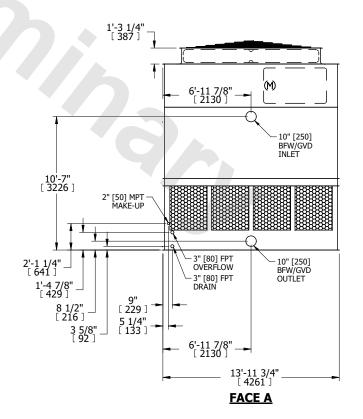




FACE D

**FACE A** 





**FACE B** 

**PLAN VIEW** 

 
 SHIPPING WEIGHT
 9670 lbs+ [4390] kg+
 OPERATING WEIGHT
 17000 lbs+ [7715] kg+
 HEAVIEST SECTION WEIGHT
 6800 lbs+ [3085] kg+
 NO. OF SHIPPING SECTIONS
 2
 DRAWN BY: KDS