UNIT	COOLING TOWER	
MODEL #	AT 27-3G36	SCALE NTS

## EVAPCO, INC. Evapeo

DWG. # CT4C073636-DRA-ST REV. SERIAL # DATE 8/22/2025

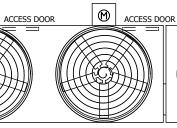
**M** 

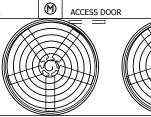
## NOTES:

- 1. (M)- FAN MOTOR LOCATION
- 2. HEAVIEST SECTION IS FAN/CASING SECTION
- 3. MPT DENOTES MALE PIPE THREAD FPT DENOTES FEMALE PIPE THREAD BFW DENOTES BEVELED FOR WELDING GVD DENOTES GROOVED FLG DENOTES FLANGE
- 4. +UNIT WEIGHT DOES NOT INCLUDE ACCESSORIES (SEE ACCESSORY DRAWINGS)
- 5. 3/4" [19MM] DIA. MOUNTING HOLES. REFER TO RECOMMENDED STEEL SUPPORT DRAWING
- 6. DIMENSIONS LISTED AS FOLLOWS: ENGLISH FT-IN [METRIC] [mm]
- 7. MAKE-UP WATER PRESSURE 20 psi MIN [137 kPa], 50 psi MAX [344 kPa]

## **FACE C**



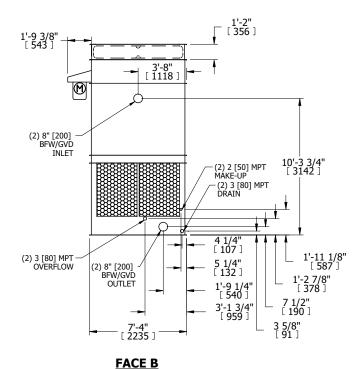


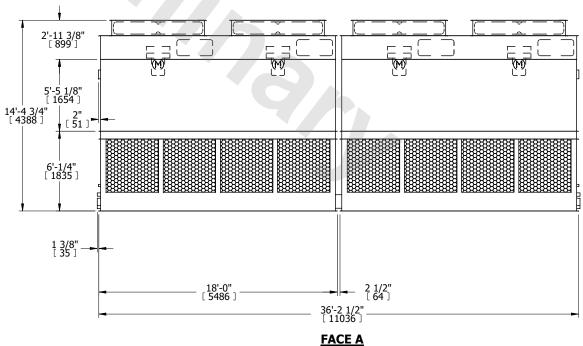




ACCESS DOOR

**FACE A** 





SHIPPING 16040 lbs+ [7280] kg+ WEIGHT

OPERATING WEIGHT 23640 lbs+ [10725] kg+

HEAVIEST SECTION WEIGHT

5280 lbs+ [2395] kg+

NO. OF SHIPPING SECTIONS

DRAWN BY: MBG