UNIT	COOLING TOWER	
MODEL #	AT 110-2M18	SCALE NTS

EVAPCO, INC. Evape

FACE B

PLAN VIEW

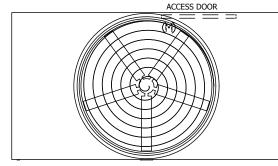
	@
73	

DWG. # T3TM1824-DRD-ST REV.
SERIAL # DATE 9/10/2025

NOTES:

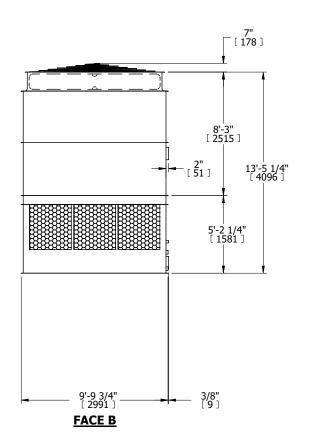
- 1. (M)- FAN MOTOR LOCATION
- 2. HÉAVIEST SECTION IS UPPER SECTION
- 3. MPT DENOTES MALE PIPE THREAD
 FPT DENOTES FEMALE PIPE THREAD
 BFW DENOTES BEVELED FOR WELDING
 GVD DENOTES GROOVED
 FLG DENOTES FLANGE
- 4. +UNIT WEIGHT DOES NOT INCLUDE ACCESSORIES (SEE ACCESSORY DRAWINGS)
- 5. MAKE-UP WATER PRESSURE 20 psi MIN [137 kPa], 50 psi MAX [344 kPa]
- 6. 3/4" [19MM] DIA. MOUNTING HOLES. REFER TO RECOMMENDED STEEL SUPPORT DRAWING
- 7. DIMENSIONS LISTED AS FOLLOWS: ENGLISH FT-IN [METRIC] [mm]

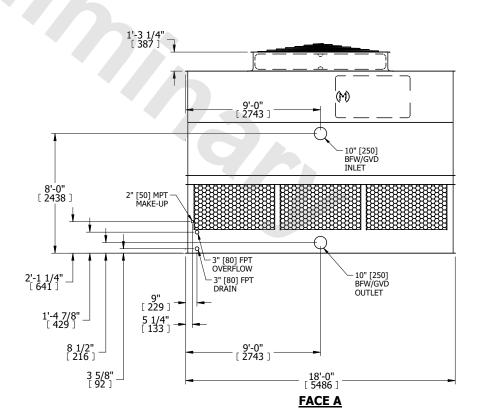




FACE D

FACE A





SHIPPING WEIGHT 9460 lbs+ [4295] kg+ OPERATING WEIGHT 17060 lbs+ [7740] kg+ HEAVIEST SECTION WEIGHT 5910 lbs+ [2685] kg+ NO. OF SHIPPING SECTIONS 2 DRAWN BY: KDS