UNIT	COOLING TOWER	
MODEL #	AT 110-3L18	SCALE NTS

EVAPCO, INC. Evapeo

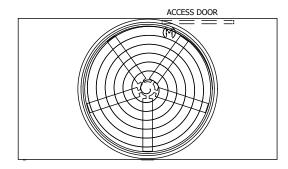
DWG. # T3TM1836-DRD-ST REV. SERIAL # DATE 7/30/2025

NOTES:

- 1. (M)- FAN MOTOR LOCATION
- 2. HEAVIEST SECTION IS UPPER SECTION
- 3. MPT DENOTES MALE PIPE THREAD FPT DENOTES FEMALE PIPE THREAD BFW DENOTES BEVELED FOR WELDING GVD DENOTES GROOVED
- FLG DENOTES FLANGE
 4. +UNIT WEIGHT DOES NOT INCLUDE
- ACCESSORIES (SEE ACCESSORY DRAWINGS)
 5. MAKE-UP WATER PRESSURE
 20 psi MIN [137 kPa], 50 psi MAX [344 kPa]
- 6. 3/4" [19MM] DIA. MOUNTING HOLES. REFER TO RECOMENDED STEEL SUPPORT DRAWING.
- 7. DIMENSIONS LISTED AS FOLLOWS: ENGLISH FT-IN [METRIC] [mm]

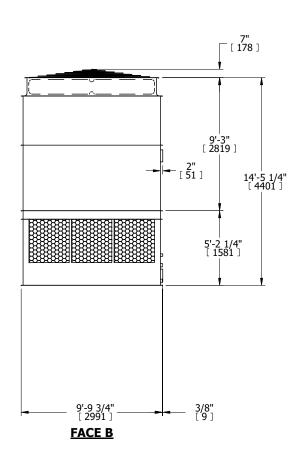


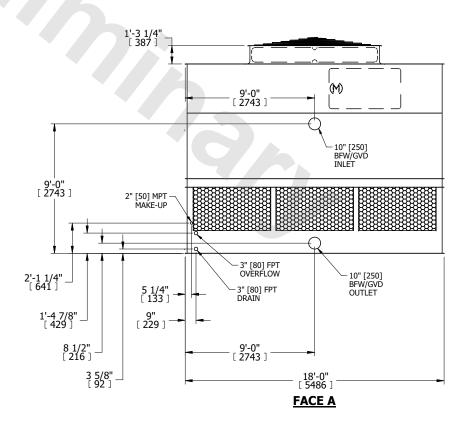




FACE D

FACE A





OPERATING WEIGHT

17650 lbs+ [8010] kg+

HEAVIEST SECTION WEIGHT 6500 lbs+ [2950] kg+ NO. OF SHIPPING SECTIONS

DRAWN BY: JLG