| UNIT | COOLING TOWER | | |
|---------|---------------|-----------|--|
| MODEL # | AT 110-3N18 | SCALE NTS | |

EVAPCO, INC. Evapeo

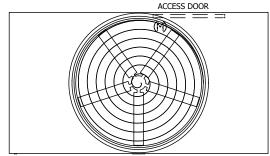
| WG. # | T3TM1836-DRD-ST | REV. |
|---------|-----------------|----------------|
| ERIAL # | | DATE 7/31/2025 |

NOTES:

- 1. (M)- FAN MOTOR LOCATION
 2. HEAVIEST SECTION IS UPPER SECTION
- 3. MPT DENOTES MALE PIPE THREAD FPT DENOTES FEMALE PIPE THREAD BFW DENOTES BEVELED FOR WELDING GVD DENOTES GROOVED
- FLG DENOTES FLANGE 4. +UNIT WEIGHT DOES NOT INCLUDE ACCESSORIES (SEE ACCESSORY DRAWINGS)
- 5. MAKE-UP WATER PRESSURE 20 psi MIN [137 kPa], 50 psi MAX [344 kPa]
- 6. 3/4" [19MM] DIA. MOUNTING HOLES. REFER TO RECOMENDED STEEL SUPPORT DRAWING.
- 7. DIMENSIONS LISTED AS FOLLOWS: **ENGLISH FT-IN** [METRIC] [mm]

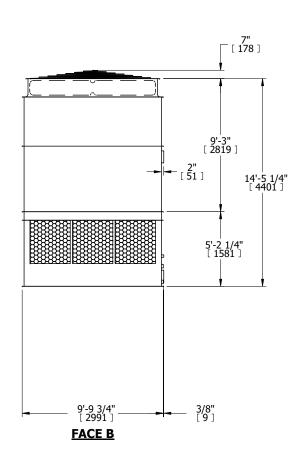
FACE C

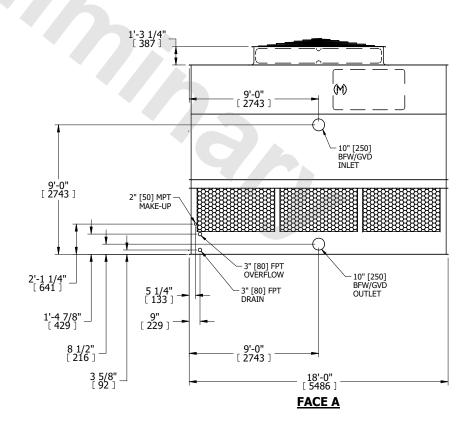




FACE D

FACE A





DRAWN BY: JLG NO. OF SHIPPING SECTIONS **SHIPPING** OPERATING HEAVIEST SECTION 10400 lbs+ [4720] kg+ 18000 lbs+ [8165] kg+ 6850 lbs+ [3110] kg+ WEIGHT WEIGHT WEIGHT