UNIT	COOLING TOWER	
MODEL #	AT 29-2I21	SCALE NTS

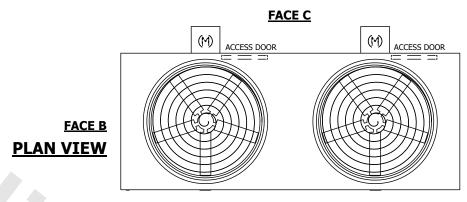
EVAPCO, INC. Evapeo

DWG. #	T3092124-DRE-ST	REV
SERIAL #		DATE 8/26/2025

NOTES:

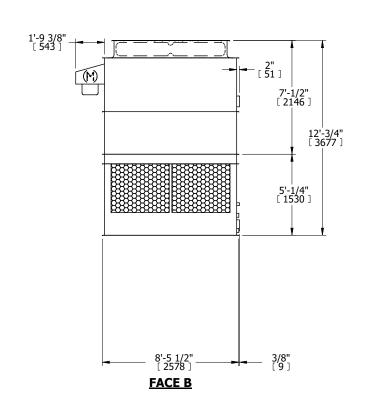
- 1. (M)- FAN MOTOR LOCATION
- 2. HÉAVIEST SECTION IS UPPER SECTION
- 3. MPT DENOTES MALE PIPE THREAD FPT DENOTES FEMALE PIPE THREAD BFW DENOTES BEVELED FOR WELDING GVD DENOTES GROOVED
- FLG DENOTES FLANGE
 4. +UNIT WEIGHT DOES NOT INCLUDE
 ACCESSORIES (SEE ACCESSORY DRAWINGS)
- 5. MAKE-UP WATER PRESSURE
- 20 psi MIN [137 kPa], 50 psi MAX [344 kPa] 6. 3/4" [19MM] DIA. MOUNTING HOLES. REFER TO RECOMENDED STEEL SUPPORT DRAWING.
- 7. DIMENSIONS LISTED AS FOLLOWS: ENGLISH FT-IN

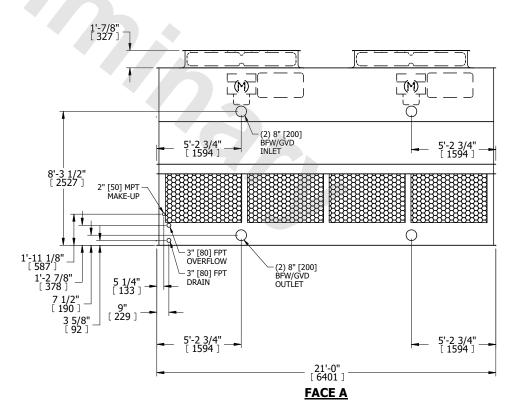
[METRIC] [mm]



FACE D

FACE A





SHIPPING WEIGHT 9460 lbs+ [4295] kg+ OPERATING WEIGHT 16400 lbs+ [7440] kg+ HEAVIEST SECTION WEIGHT 6270 lbs+ [2845] kg+ NO. OF SHIPPING SECTIONS 2 DRAWN BY: JLG