UNIT	NIT COOLING TOWER	
MODEL #	AT 19-4l12	SCALE NTS

EVAPCO, INC. Evapco

DWG. # REV. T3091248-DRD-ST SERIAL #

NOTES:

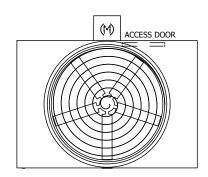
- 1. (M)- FAN MOTOR LOCATION
- 2. HÉAVIEST SECTION IS UPPER SECTION
- 3. MPT DENOTES MALE PIPE THREAD FPT DENOTES FEMALE PIPE THREAD BFW DENOTES BEVELED FOR WELDING **GVD DENOTES GROOVED** FLG DENOTES FLANGE
- 4. +UNIT WEIGHT DOES NOT INCLUDE
 - ACCESSORIES (SEE ACCESSORY DRAWINGS)
- 5. MAKE-UP WATER PRESSURE
- 20 psi MIN [137 kPa], 50 psi MAX [344 kPa]
- 6. 3/4" [19MM] DIA. MOUNTING HOLES. REFER TO RECOMENDED STEEL SUPPORT DRAWING.
- 7. DIMENSIONS LISTED AS FOLLOWS: **ENGLISH FT-IN** [METRIC] [mm]



DATE 9/10/2025

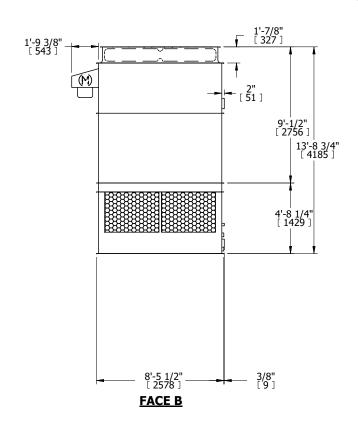
FACE C

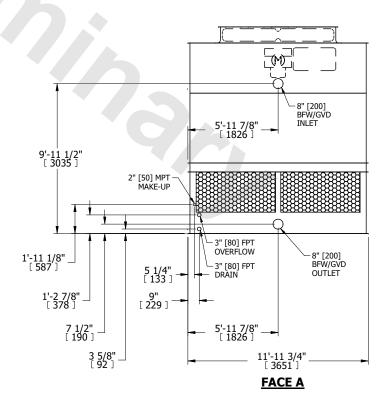
FACE B PLAN VIEW



FACE D

FACE A





SHIPPING 5970 lbs+ [2710] kg+ WEIGHT

OPERATING WEIGHT

9830 lbs+ [4460] kg+

HEAVIEST SECTION WEIGHT

4210 lbs+ [1910] kg+

NO. OF SHIPPING SECTIONS

DRAWN BY: JLG