UNIT **CLOSED CIRCUIT COOLER** MODEL # NTS eco-ATWB 9-6J12

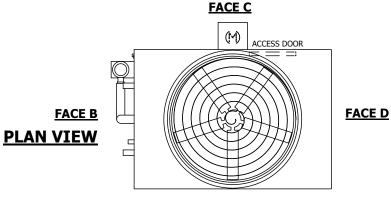
EVAPCO, INC. Evapco



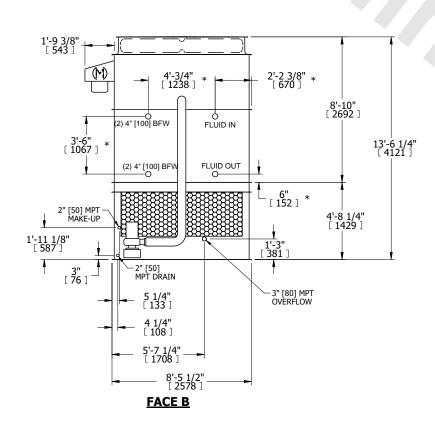
DWG. # REV. EG091212-DRC-ST DATE 8/7/2025 SERIAL #

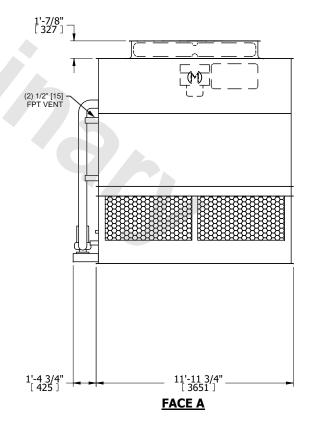
## NOTES:

- 1. (M)- FAN MOTOR LOCATION
- 2. HEAVIEST SECTION IS UPPER SECTION
- 3. MPT DENOTES MALE PIPE THREAD FPT DENOTES FEMALE PIPE THREAD BFW DENOTES BEVELED FOR WELDING **GVD DENOTES GROOVED** FLG DENOTES FLANGE PE DENOTES PLAIN END
- 4. +UNIT WEIGHT DOES NOT INCLUDE ACCESSORIES (SEE ACCESSORY DRAWINGS)
- 5. MAKE-UP WATER PRESSURE 20 psi MIN [137 kPa], 50 psi MAX [344 kPa]
- 6. \*-APPROXIMATE DIMENSIONS DO NOT USE FOR PRE-FABRICATION OF CONNECTING
- 7. 3/4" [19MM] DIA. MOUNTING HOLES. REFER TO RECOMMENDED STEEL SUPPORT DRAWING.
- 8. DIMENSIONS LISTED AS FOLLOWS: **ENGLISH FT-IN** METRIC [mm]



**FACE A** 





**SHIPPING** WEIGHT

18620 lbs+ [8450] kg+

OPERATING WEIGHT

25740 lbs+ [11680] kg+

HEAVIEST SECTION WEIGHT

16750 lbs+ [7600] kg+

NO. OF SHIPPING SECTIONS

DRAWN BY: JLG