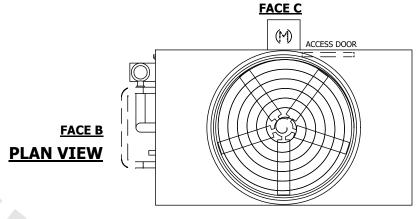
JNIT	CLOSED CIRCUIT COOLER	
MODEL #	eco-ATWB 9-4J14-Z	SCALE NTS

EVAPCO, INC. Evapco



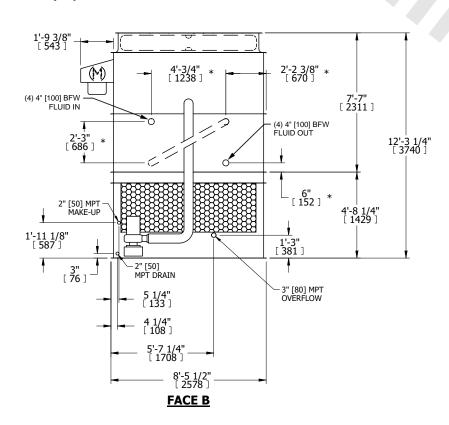
DWG. # REV. EG091408-DRC-SF DATE 8/24/2025 SERIAL #

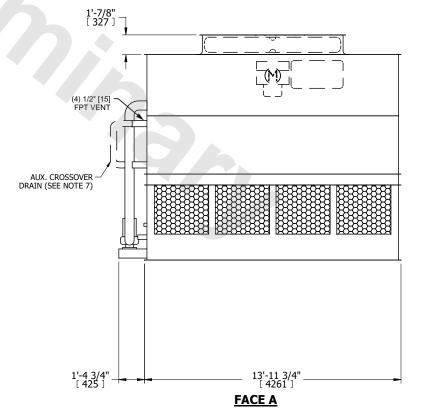
- 1. (M)- FAN MOTOR LOCATION
- 2. HEAVIEST SECTION IS UPPER SECTION
- 3. MPT DENOTES MALE PIPE THREAD FPT DENOTES FEMALE PIPE THREAD BFW DENOTES BEVELED FOR WELDING **GVD DENOTES GROOVED** FLG DENOTES FLANGE PE DENOTES PLAIN END
- 4. +UNIT WEIGHT DOES NOT INCLUDE ACCESSORIES (SEE ACCESSORY DRAWINGS)
- 5. MAKE-UP WATER PRESSURE 20 psi MIN [137 kPa], 50 psi MAX [344 kPa]
- 6. *-APPROXIMATE DIMENSIONS DO NOT USE FOR PRE-FABRICATION OF CONNECTING
- 7. SERIES FLOW PIPING AND AUX. CROSSOVER DRAIN BY OTHERS
- 8. 3/4" [19MM] DIA. MOUNTING HOLES. REFER TO RECOMMENDED STEEL SUPPORT DRAWING.
- 9. DIMENSIONS LISTED AS FOLLOWS: **ENGLISH FT-IN** METRIC [mm]



FACE D

FACE A





SHIPPING WEIGHT

16160 lbs+ [7335] kg+

OPERATING WEIGHT

23130 lbs+ [10495] kg+

HEAVIEST SECTION WEIGHT

14080 lbs+ [6390] kg+

NO. OF SHIPPING SECTIONS

DRAWN BY: JLG