| UNIT | CONDENSER | |
|---------|--------------|-----------|
| MODEL # | eco-ATC-342A | SCALE NTS |

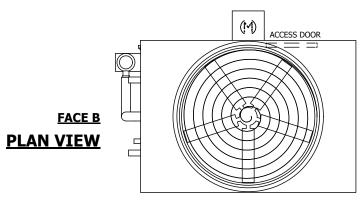
EVAPCO, INC. Evapco



DWG. # REV. EG091206-DRC-ST DATE 7/22/2025 SERIAL #

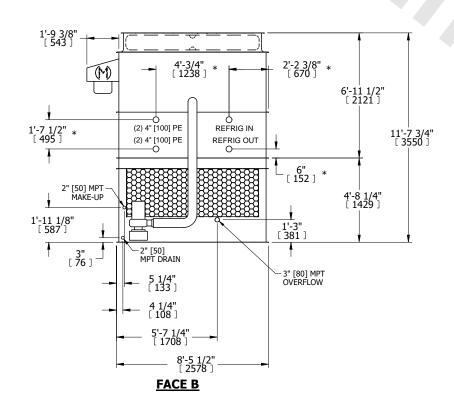
- 1. (M)- FAN MOTOR LOCATION
- 2. HÉAVIEST SECTION IS UPPER SECTION
- 3. MPT DENOTES MALE PIPE THREAD FPT DENOTES FEMALE PIPE THREAD BFW DENOTES BEVELED FOR WELDING **GVD DENOTES GROOVED** FLG DENOTES FLANGE PE DENOTES PLAIN END
- 4. +UNIT WEIGHT DOES NOT INCLUDE ACCESSORIES (SEE ACCESSORY DRAWINGS)
- 5. MAKE-UP WATER PRESSURE 20 psi MIN [137 kPa], 50 psi MAX [344 kPa]
- 6. *-APPROXIMATE DIMENSIONS DO NOT USE FOR PRE-FABRICATION OF CONNECTING
- 7. 3/4" [19MM] DIA. MOUNTING HOLES. REFER TO RECOMMENDED STEEL SUPPORT DRAWING.
- 8. DIMENSIONS LISTED AS FOLLOWS: **ENGLISH FT-IN** METRIC [mm]

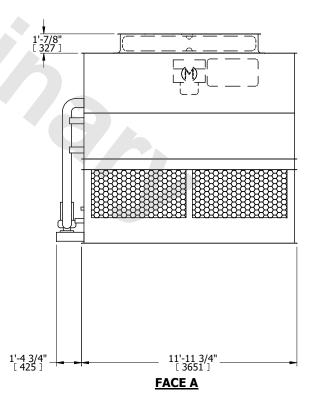
FACE C



FACE D

FACE A





SHIPPING WEIGHT

12080 lbs+ [5480] kg+

OPERATING WEIGHT

16120 lbs+ [7315] kg+

HEAVIEST SECTION WEIGHT

10210 lbs+ [4635] kg+

NO. OF SHIPPING SECTIONS

DRAWN BY: JLG