UNIT **COOLING TOWER** MODEL # SCALE AT 114-4R24

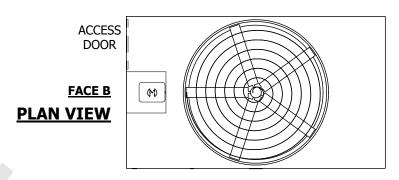
EVAPCO, INC. Evapeo



DWG. # REV. T3142448-DRB-GDST DATE 8/24/2025 SERIAL #

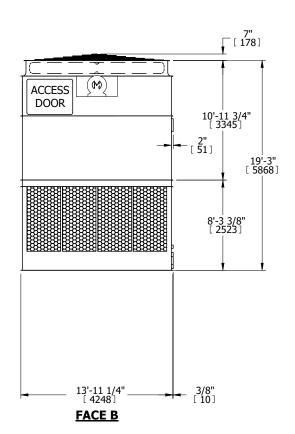
- 1. (M)- FAN MOTOR LOCATION
- 2. HEAVIEST SECTION IS UPPER SECTION
- 3. MPT DENOTES MALE PIPE THREAD FPT DENOTES FEMALE PIPE THREAD BFW DENOTES BEVELED FOR WELDING **GVD DENOTES GROOVED** FLG DENOTES FLANGE
- 4. +UNIT WEIGHT DOES NOT INCLUDE ACCESSORIES (SEE ACCESSORY DRAWINGS)
- 5. MAKE-UP WATER PRESSURE 20 psi MIN [137 kPa], 50 psi MAX [344 kPa]
- 6. 3/4" [19MM] DIA. MOUNTING HOLES. REFER TO RECOMMENDED STEEL SUPPORT DRAWING
- 7. DIMENSIONS LISTED AS FOLLOWS: **ENGLISH FT-IN** [METRIC] [mm]

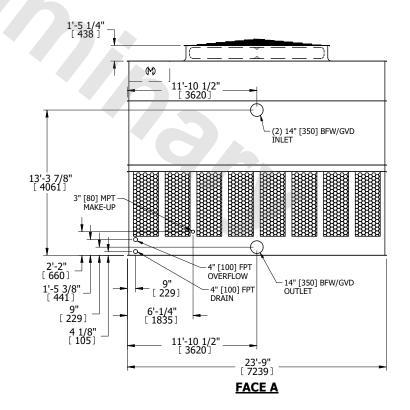
## FACE C



**FACE D** 

**FACE A** 





DRAWN BY: SHIPPING OPERATING HEAVIEST SECTION NO. OF SHIPPING SECTIONS 20370 lbs+ [9240] kg+ 36220 lbs+ [16430] kg+ 14100 lbs+ [6400] kg+ WEIGHT WEIGHT WEIGHT