UNIT	COOLING TOWER			
MODEL#	AT 114-2N18	SCALE	NTS	

EVAPCO, INC. Evapco



FACE B

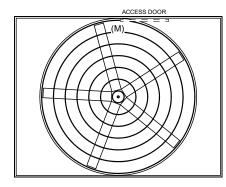
PLAN VIEW

T4141824-DRA-ST SERIAL# DATE: 7/15/2025

NOTES:

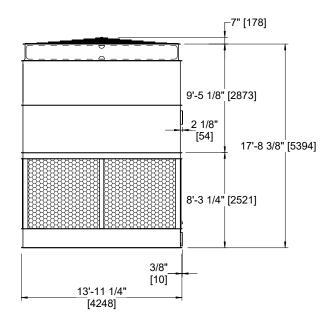
- 1. (M)- FAN MOTOR LOCATION
- 2. HEAVIEST SECTION IS FAN/CASING SECTION
- 3. MPT DENOTES MALE PIPE THREAD FPT DENOTES FEMALE PIPE THREAD BFW DENOTES BEVELED FOR WELDING **GVD DENOTES GROOVED** FLG DENOTES FLANGE
- 4. +UNIT WEIGHT DOES NOT INCLUDE ACCESSORIES (SEE ACCESSORY DRAWINGS)
- 5. 3/4" [19MM] DIA. MOUNTING HOLES. REFER TO RECOMMENDED STEEL SUPPORT DRAWING
- 6. DIMENSIONS LISTED AS FOLLOWS: **ENGLISH FT-IN** [METRIC] [mm]
- 7. MAKE-UP WATER PRESSURE 20 psi MIN [137 kPa], 50 psi MAX [344 kPa]

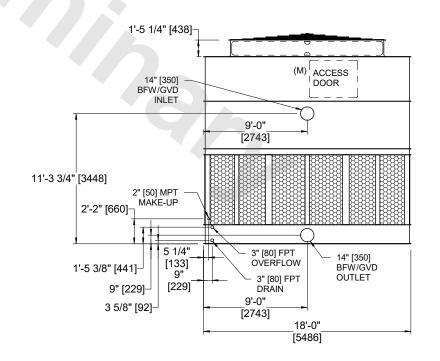




FACE A

FACE D





FACE B

FACE A

15820 lbs+ [7180] kg+

SHIPPING

WEIGHT

OPERATING WEIGHT

25530 lbs+ [11585] kg+

HEAVIEST SECTION WEIGHT

10590 lbs+ [4805] kg+

DRAWN BY:

JLG