UNIT	COOLING TOWER			
MODEL #	AT 214-4Q36	SCALE	NTS	

EVAPCO, INC. EVAPCO

HEAVIEST SECTION

WEIGHT

DWG. # T4143648-DRA-ST	REV	-
SERIAL#	DATE:	8/3/2025

FACE D

NOTES:

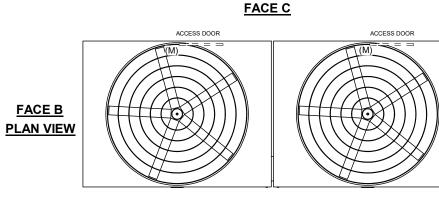
- 1. (M)- FAN MOTOR LOCATION
- 2. HEAVIEST SECTION IS FAN/CASING SECTION
- 3. MPT DENOTES MALE PIPE THREAD
 FPT DENOTES FEMALE PIPE THREAD
 BFW DENOTES BEVELED FOR WELDING
 GVD DENOTES GROOVED
 FLG DENOTES FLANGE
- 4. +UNIT WEIGHT DOES NOT INCLUDE ACCESSORIES (SEE ACCESSORY DRAWINGS)
- 5. 3/4" [19MM] DIA. MOUNTING HOLES. REFER TO RECOMMENDED STEEL SUPPORT DRAWING
- 6. DIMENSIONS LISTED AS FOLLOWS: ENGLISH FT-IN [METRIC] [mm]
- 7. MAKE-UP WATER PRESSURE 20 psi MIN [137 kPa], 50 psi MAX [344 kPa]

FACE B

36400 lbs+ [16515] kg+

SHIPPING

WEIGHT

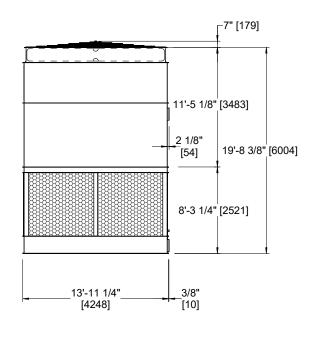


FACE A

NO. OF SHIPPING SECTIONS

DRAWN BY:

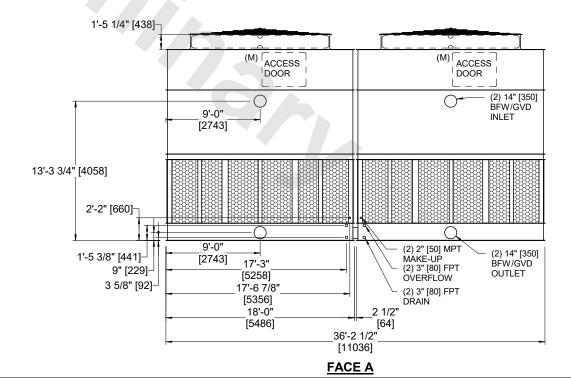
TRS



OPERATING

WEIGHT

55820 lbs+ [25320] kg+



13130 lbs+ [5960] kg+