CONDENSER

MODEL # eco-PMRC-465 SCALE NTS

EVAPCO, INC. EVAPCO

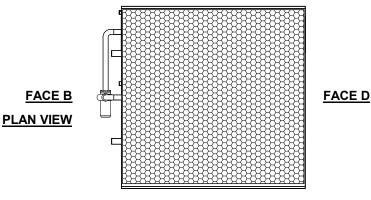
DWG.# CEWR121206-DRA-ST REV
SERIAL# DATE:

9/10/2025

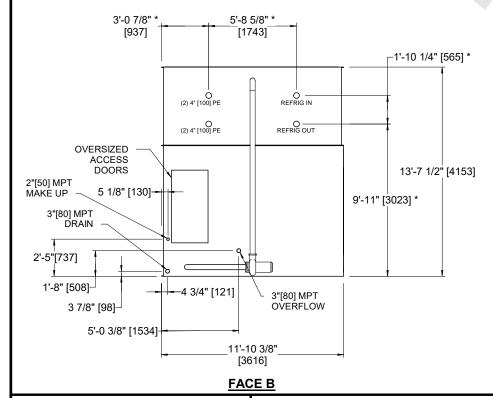
## NOTES:

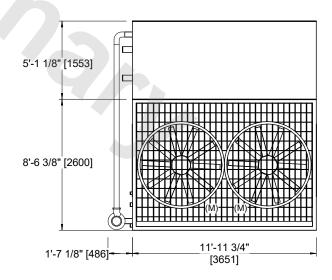
- 1. (M)- FAN MOTOR LOCATION.
- 2. MPT DENOTES MALE PIPE THREAD
  FPT DENOTES FEMALE PIPE THREAD
  BFW DENOTES BEVELED FOR WELDING
  GVD DENOTES GROOVED
  FLG DENOTES FLANGE
  PE DENOTES PLAIN END
- 3. +UNIT WEIGHT DOES NOT INCLUDE ACCESSORIES (SEE ACCESSORY DRAWINGS).
- 4. 3/4" [19mm] DIA. MOUNTING HOLES. REFER TO RECOMMENDED STEEL SUPPORT DRAWING.
- MAKE-UP WATER PRESSURE 20 psi [137 kPa] MIN, 50 psi [344 kPa] MAX.
- 6. DIMENSIONS LISTED AS FOLLOWS: ENGLISH FT-IN [METRIC] [mm]
- 7. \* APPROXIMATE DIMENSIONS DO NOT USE FOR PRE-FABRICATION OF CONNECTING PIPING.





**FACE A** 





FACE A

SHIPPING WEIGHT 18510 lbs+ [8400] kg+

OPERATING WEIGHT

23200 lbs+ [10525] kg+

HEAVIEST SECTION WEIGHT

12800 lbs+ [5810] kg+

NO. OF SHIPPING SECTIONS

DRAWN BY:

JLG