NIT	CONDENSER		
ODEL#	eco-PMRC-646	SCALE	NTS

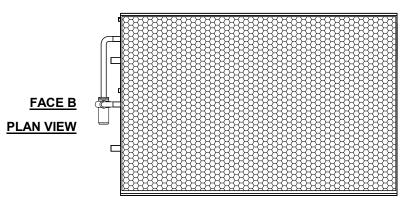
EVAPCO, INC. EVAPCO

DWG.#	CEWR121804-DRA-ST	REV	-
SERIAL#		DATE:	0/7/2025

## NOTES:

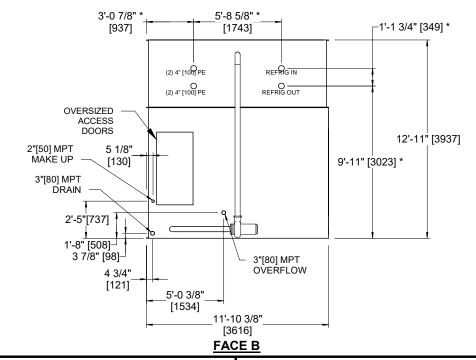
- 1. (M)- FAN MOTOR LOCATION.
- 2. MPT DENOTES MALE PIPE THREAD FPT DENOTES FEMALE PIPE THREAD BFW DENOTES BEVELED FOR WELDING GVD DENOTES GROOVED FLG DENOTES FLANGE PE DENOTES PLAIN END
- 3. +UNIT WEIGHT DOES NOT INCLUDE ACCESSORIES (SEE ACCESSORY DRAWINGS).
- 4. 3/4" [19mm] DIA. MOUNTING HOLES. REFER TO RECOMMENDED STEEL SUPPORT DRAWING.
- MAKE-UP WATER PRESSURE 20 psi [137 kPa] MIN, 50 psi [344 kPa] MAX.
- 6. DIMENSIONS LISTED AS FOLLOWS: ENGLISH FT-IN [METRIC] [mm]
- 7. \* APPROXIMATE DIMENSIONS DO NOT USE FOR PRE-FABRICATION OF CONNECTING PIPING.

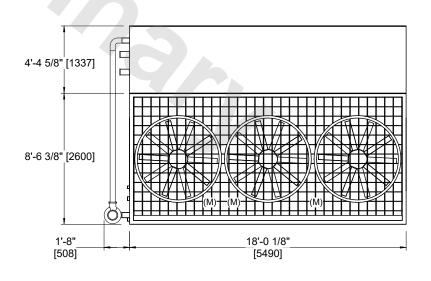




FACE D

**FACE A** 





FACE A

SHIPPING WEIGHT 22610 lbs+ [10260] kg+

OPERATING WEIGHT

<sup>TING</sup> 29270 lbs+ [13280] kg+

HEAVIEST SECTION WEIGHT

14210 lbs+ [6450] kg+

NO. OF SHIPPING SECTIONS

DRAWN BY: JLG